Steelfal) Engineering Pvt. Ltd. AN ISO 9001:2008 REGISTERED

Address: Plot No. 37, Swami Vivekanand Co-op. Indl. Estate,

Handewadi Road, Satav Nagar, Hadapsar, Pune - 411 028. Maharashtra, India.

Phone: +91 - 20 - 26970831 Fax: +91 - 20 - 26970833

Email: marketing@steelfabeng.com
Website: www.steelfabeng.com

Loading Arms



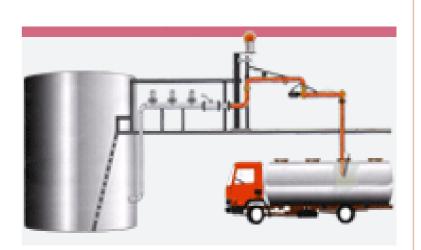


Application:

These are well suited for transferring petroleum products, asphalt, LPG, Ammonia, solvents, acids, alkalines, hazardous corrosive liquids, mild & edible oils etc. This type of loading arm is especially designed to load oil products. It is suitable for the top loading of road or rail tankers using the manhole. The loading arm has a long reach and is suitable for application where the manhole cannot be accurately positioned.

- 1. Oil Terminals / Depots.
- 2. Tank forms.
- 3. Petrochemical / chemical complexes.
- 4. Refineries.
- 5. Edible oil plants.
- 6. Fertilizer plants.
- 7. Milk diaries and many others.





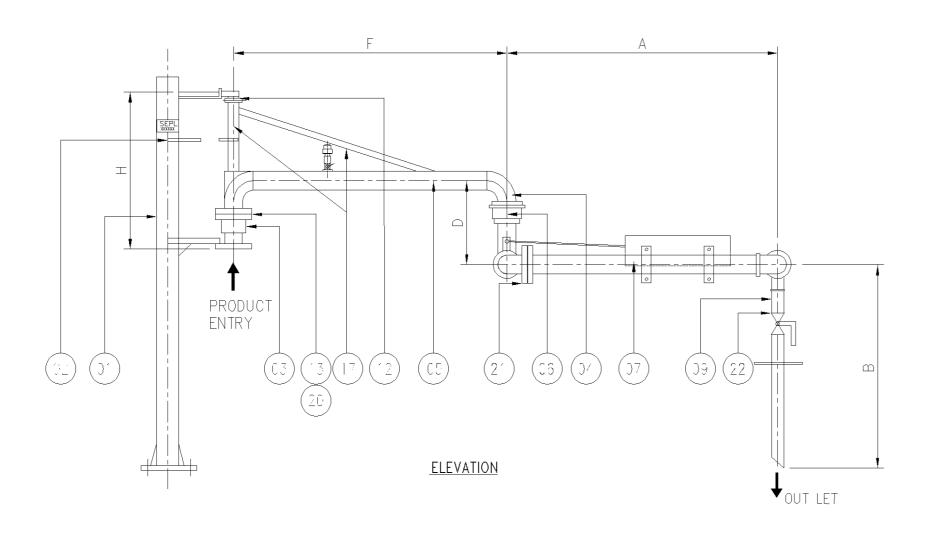
ACCESSORIES

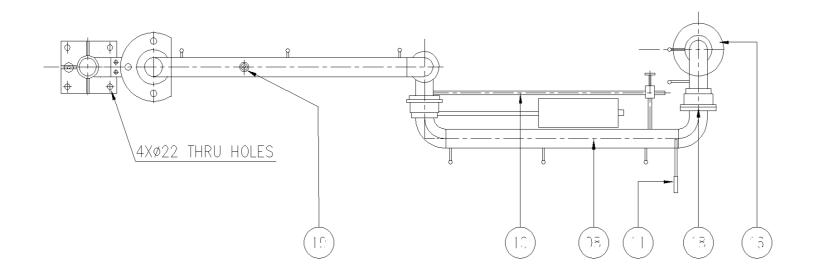
- a) Over spill sensor.
- b) Position sensor.
- c) Junction box.
- d) Grounding unit.
- e) Hooter.
- f) Annunciator



Technical Data



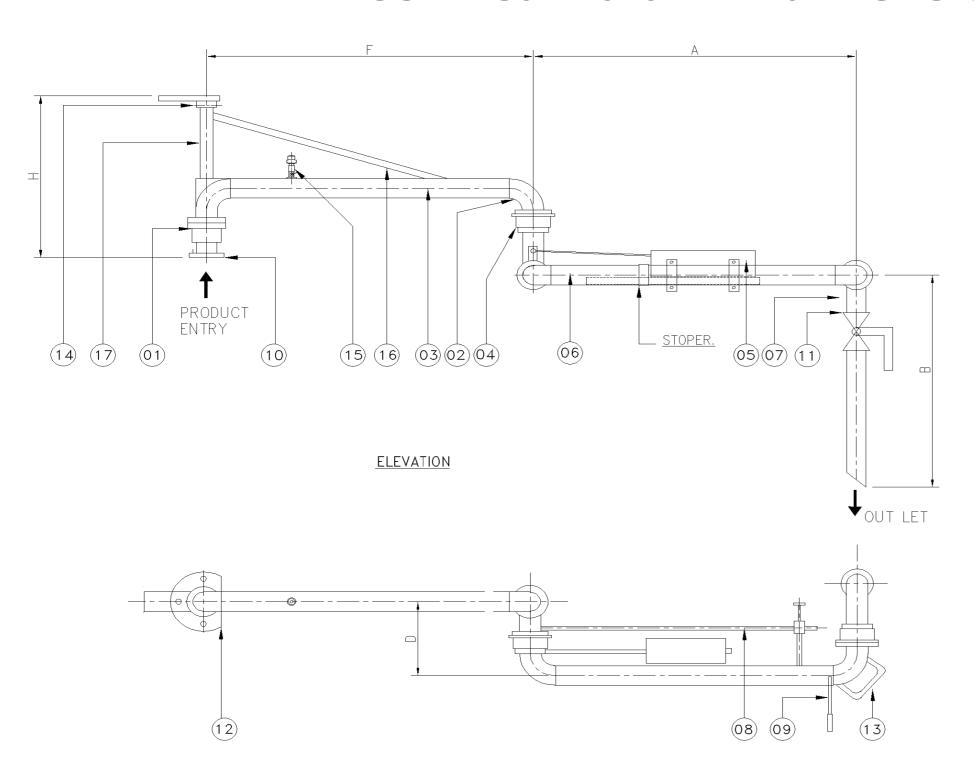




- STAND POST ASSLY.
- 2 LOCK FOR PARKING
- 3 SWIVEL JOINT FLANGED
- 4 ELBOW
- 5 INBOARD ASSLY.
- 6 SWIVEL JOINT (SPLIT TYPE)
- 7 SPRING BOX ASSLY.
- 8 OUT BOARD ASSLY
- 9 DROP PIPE ASSLY.
- 10 LOCKING ARRANGEMENT FOR FILLING-IN POSITION
- 11 HOOK HANDLE
- 12 BEARING BLOCK
- 3 FLANGE
- 14 STUD
- 15 NUT
- 16 PLATE
- 17 SUPPORT PIPE
- 18 SWIVEL JOINT (AL)
- 19 VACCUM BREAKER
- 20 GASKET
- 21 FLANGE
- 22 BALL VALVE

Technical Data with dimensions





- 1 SWIVEL JOINT FLANGED
- 2 ELBOW
- 3 INBOARD ASSLY.
- 4 SWIVEL JOINT (SPLIT TYPE B/W)
- 5 SPRING BOX ASSLY.
- 6 OUT BOARD ASSLY
- 7 DROP PIPE ASSLY.
- B LOCKING ARRANGEMENT FOR FILLING-IN POSITION
- 9 HOOK HANDLE
- 10 FLANGE
- 11 BALL VALVE
- 12 STOPPER PLATE
- 13 HANDLE
- 14 BEARING BLOCK
- 15 VACCUM BRACKER
- 16 SUPPORT PIPE
- 17 SUPPORT PIPE

<u>PLAN</u>

TECHNICAL DATA:-

DN (mm)	A* (mm)	B* (mm)	F* (mm)	H* (mm)	D (mm)	BALANCING METHODE
50	1800	1000	1800	900	~290	
80	2000	1000	1800	900	~385	spring box / Dead weight
100	2000	1000	1800	900	~500	

Note: Above dimensions are standard, Alternative dimensions available on request.



Materials of product carrying components







Loding Arm up to the Handle	Carbon steel / SS		
Valve	STD		
After Handle (Swivel joint & Drop tupe)	Aluminium/ CS/ SS		
Drop pipe	Aluminium/ CS/ SS		
Swivel joint seal	Viton		
Design pressure	Max. 15 bar as per customer requirement		
Design temperature	-10°C – to +50° C as per customer requirement		

